








Swivel castor:

440a 00R065z ZPS



Technical data

Diameter		65 mm
Tread width		33 mm
Height		88 mm
Offset		20 mm
Top plate dimensions		95x70 mm
Top plate hole diameter		6,5 mm
Dist. between holes		75x45 mm
Load capacity		100 kg
Weight		398 g

Technical description

sheet steel metal housing

zinc passivated

swivel bearing with double ball race

wheel axis screwed-on



Wheel

polypropylene black

roller bearing