









Swivel castor with wheel locking brake:

JSPN 2003 6443/B



## Technical data

Diameter		200 mm
Height		235 mm
Offset		60 mm
Top plate dimensions		135x112 mm
Top plate hole diameter		11 mm
Dist. between holes		105x75/80 mm
Brake swivel radius		145 mm
Load capacity		650 kg

## Technical description

Swivel fork of deep drawn zinc-coated steel with wheel brake. Swivelhead with sealed precision

ball bearing and a grease nipple

## Wheel

Polyamide wheel with two deep groove ball bearings