












Swivel castor with total brake mounted behind:

**BTTB 0802 6153**



## Technical data

Diameter		80 mm
Hub length		45 mm
Height		105 mm
Offset		38 mm
Wheel axle diameter		15 mm
Threaded stem size		40 mm
Top plate dimensions		105x 86 mm
Top plate hole diameter		9 mm
Dist. between holes		80/77 x 60 mm
Load capacity		85 kg
Weight		1.3 kg

## Technical description

Swivel fork of deep drawn zinc-coated steel

Swivel bearing with double ball raceways and sealing

with total lock brake and an extra sturdy

plate (4 mm) and fork legs (3.5 mm)

for even higher load capacity



## Wheel

Glass fibre reinforced polyamide hub, with fully elastic black rubber tyre

(Shore A 65) and two deep groove ball bearings