








Swivel castor with total brake mounted behind:

341h 30C100b ZLC

RHOMBUS 



## Technical data

Diameter		100 mm
Tread width		23 mm
Height		121 mm
Offset		28 mm
Bolt hole diameter		10,2 mm
Load capacity		65 kg
Weight		640 g

## Technical description

sheet steel metal housing

swivel bearing with double ball race

zinc passivated



## Wheel

solid rubber tyre blue-grey (Shore A 80)

sheet steel metal rim

thread guard zinc passivated

flange bearing