






Swivel castor with central total brake:

390q 29K200r Z985



## Technical data

Diameter		200 mm
Tread width		32 mm
Height		237 mm
Offset		61 mm
Load capacity		120 kg

## Technical description

sheet steel metal housing
zinc passivated
double ball bearing in swivel head
protected from dust and water ingress by plastic sealing ring
integrated selection mechanism with total locking brake "q"
and directional locking brake "r"
selection mechanism continually greased
device to permit adjustment of the braking effect (without removing the castor or wheel)
also available with other wheel variants



## Wheel

thermoplastic elastomer tyre (TPE) iron grey RAL 7011 (Shore A 80)
plastic wheel centre and thread guard silver grey RAL7001
precision ball bearing
Contact discoloration on unsealed grounds possible!>>