












Swivel castor: DTPA 1252 5100



Technical data

Diameter		125 mm
Wheel width		30 mm
Hub length		50 mm
Height		155 mm
Offset		42.5 mm
Top plate dimensions		105 x 85 mm
Top plate hole diameter		9 mm
Dist. between holes		80/77 x 60 mm
Brake swivel radius		134 mm
Load capacity		200 kg
Weight		1.3 kg

Technical description

Swivel fork of deep drawn zinc-coated steel
Swivel head with double ball race and sealring
with directional lock



Wheel

Polyamide wheel with polyurethane tyre
(Shore A 92) and one deep groove ball bearing