







Swivel castor with total brake mounted behind:

441h 07R125c ZLD-5

On request



Technical data

Diameter		125 mm
Tread width		28 mm
Height		149 mm
Offset		35 mm
Bolt hole diameter		12,5 mm
Load capacity		120 kg

Technical description

Stable sheet steel design and proven technology

Easy running double ball bearing for good manoeuvrability

Sealing ring in swivel head



Wheel

solid rubber tyre black (Shore A 80)

plastic wheel centre

roller bearing