



Medical products Europe

Catalogue







PRODUCT OVERVIEW



Tango series

- Plastic single wheel castor
- Housing in glass-fibre reinforced polyamide
- Precision ball bearing both in swivel head and wheel centre
- Diameters: 75, 100, 125 mm
- Load capacity: 70-100 kg
- Standard: EN 12530
- Applications: Medical carts, shower chairs, standing/seating systems, walking aids recliners, hoists, mobile working stations



Twist series

- Plastic twin wheel castor
- Housing in glass-fibre reinforced polyamide
- Precision ball bearing both in swivel head and wheel centre
- Diameters: 75, 100, 125 mm
- Load capacity: 80-125 kg
- Standard: EN 12530
- Applications: Medical carts, hoists, patient transfer products mobile work stations, shower chairs, operationg room equipment seating/standing systems, incubators, medical chairs, ultra low beds



Vivax EasyFit series

- Plastic single wheel castor
- Housing in polyamide
- Housing with blind hole, ball bearing in wheel
- Diameter: 75 mm
- Load capacity: 70 kg
- Standard: EN 12530
- Applications: Light medical equipment

CENTRAL LOCKING CASTORS



e-SMART series

- Plastic single wheel with electrical central lock
- Housing in glass-fibre reinforced polyamide
- Precision ball bearing both in swivel head and wheel centre
- Diameter: 125 mm
- Load capacity: 150 kg
- Standard: EN 12531
- Applications: Mobile operating tables, surgical tables, hospital beds other medical equipment



Vivax HBC series

- Plastic single wheel castor with central lock
- Housing in glass-fibre reinforced polyamide
- Precision ball bearing both in swivel head and wheel centre
- With total lock or total lock and directional lock
- Diameters: 125,150 mm
- Load capacity: 130 kg
- Standard: EN 12531
- Applications: Homecare beds, medical chairs other medical equipment



Twintech series

- Die-cast aluminium housing
- Precision ball bearing both in swivel head and wheel centre
- With total lock or total lock and directional lock
- Diameter: 125, 150 mm
- Load capacity: 135-150 kg
- Standard: EN 12531
- Applications: Hospital beds, homecare beds, operating tables other medical equipment



Primacy series

- Single wheel castor with central locking
- Die-cast aluminium load-bearing housing with plastic cover
- Precision ball bearing both in swivel head and wheel centre
- With total lock or total lock and directional lock
- **Diameters:** 125,150,200 mm
- Load capacity: 150 kg
- Standard: EN 12531
- Applications: Hospital beds, homecare beds, operating tables other medical equipment





TT and CT series

- Twin wheel castor with central lock
- Precision ball bearing both in swivel head and wheel centre
- With total lock or total lock and directional lock
- Diameters: 75, 100, 125, 150 mm
- Load capacity: 90-200 kg
- Standard: EN 12531
- Applications: Hospital beds, homecare beds, operating tables other medical equipment



Nimbus series

- Single wheel castor with central locking
- Die-cast aluminium load-bearing housing with plastic cover
- Precision ball bearing both in swivel head and wheel centre
- With total lock or total lock and directional lock
- Diameter: 150 mm
- Load capacity: 120 kg
- Standard: EN 12531
- Applications: Hospital beds, homecare beds, operating tables other medical equipment

PLUNGER LOCK CASTOR



Series 403

- Plastic twin wheel castor especially suitable for operating tables
- Housing in glass-fibre reinforced polyamide
- Precision ball bearings in swivel head and wheel centre ensure easy manoeuvrability and smooth positioning
- The assembly is based on a hydraulic system (can be ordered separately).
- Diameter: 100 mm
- Load capacity: 250 kg
- Standard: EN 12531
- Application: Operating tables

Please see page 20 for more information

WHEELCHAIR PRODUCTS



Wheelchair products

- Plastic wheels and castors with puncture proof tyre
- Load capacity 40-60 kg
- Applications: Wheelchairs, patient transfer chairs, other medical equipment

Please see pages 21 for more detailed information

YOUR FIRST CHOICE

Tango

The Tango is a versatile and adaptable equipment castor that is suitable even for challenging applications. The easy to manoeuvre, maintenance-free Tango is made of glass fibre reinforced polyamide. Thanks to its materials and design, the Tango is corrosion-resistant and easy to clean. Glass-fibre reinforced housing Precision ball bearings in both swivel head and wheel centre ensures easy rolling and turning.





Twist

TWIST – is an easy to manoeuvre, sturdy and high-quality twin wheel castor. Its special feature is its intuitive brake pedal, which clearly shows the status of the locking system. Thanks to its materials and design, the Twist is corrosion-resistant and easy to clean.

e-SMART series

Medical castor with electric central locking. The superior ergonomics and safety of the patented castor locking system improve and facilitate work. The locking/unlocking actuator is embedded in the wheel and connected to the control system. The wheel can be locked and released easily and ergonomically at the push of a button, and the motion sensor allows automatic locking.



Tango - YOUR FIRST CHOICE



The **Tango** is a versatile and adaptable equipment castor that is suitable even for challenging applications. The easy to manoeuvre, maintenance-free Tango is made of glass fibre-reinforced polyamide. Thanks to its materials and design, the Tango is corrosion-resistant and easy to clean. Precision ball bearings in both swivel head and wheel centre ensure easy rolling and turning. Codes ending with PTE/K 80 – polypropylene centre and thermoplastic rubber tread, 80 Sh A. Codes ending with NP/K – polyamide centre and polyurethane tread, 80 Sh A.

SWIVEL - BOLT FIXATION



Art.nr	Code	0	 					Å
301743	GKR-S-75 PTE/K 80	75	32	110	73	10X16	•	70
304399	GKR-S-75 NP/K	75	32	110	73	10X16	•	90
301751	GKR-S-100 PTE/K 80	100	32	141	95	10X16	•	100
304000	GKR-S-100 NP/K	100	32	141	95	10X16	•	100
301649	GKR-S-125 PTE/K 80	125	32	161	110	10X16	•	100
304004	GKR-S-125 NP/K	125	32	161	110	10X16	•	100

TOTAL LOCK - BOLT FIXATION



Art.nr	Code	0	7			Ĭ.		å
301755	GKR-J-S-75 PTE/K 80	75	32	110	94	10X16	•	70
304403	GKR-J-S-75 NP/K	75	32	110	94	10X16	•	90
301763	GKR-J-S-100 PTE/K 80	100	32	141	95	10X16	•	100
304012	GKR-J-S-100 NP/K	100	32	141	95	10X16	•	100
301651	GKR-J-S-125 PTE/K 80	125	32	161	110	10X16	•	100
304016	GKR-J-S-125 NP/K	125	32	161	110	10X16	•	100

DIRECTIONAL LOCK - BOLT FIXATION



Art.nr	Code	<u></u>	Ŧ			Ĭ.		å
301767	GKR-R-S-75 PTE/K 80	75	32	110	94	10X16	•	70
304407	GKR-R-S-75 NP/K	75	32	110	94	10X16	•	90
301775	GKR-R-S-100 PTE/K 80	100	32	141	95	10X16	•	100
304024	GKR-R-S-100 NP/K	100	32	141	95	10X16	•	100
301707	GKR-R-S-125 PTE/K 80	125	32	161	110	10X16	•	100
304028	GKR-R-S-125 NP/K	125	32	161	110	10X16	•	100

The following is applicable to all three castor sizes:

- * Available also with M12x16 mm threaded stem
- * Available also with 10, 12 and 12.8 mm bolt hole
- * For 12 and 12.8 mm bolt hole versions, please contact us for more details
- * Available also in conductive version
- * 100 and 125 mm available also in stainless steel version



SWIVEL - TOP PLATE



Art.nr	Code	0	4			0 0				å
301779	GKL-S-75 PTE/K 80	75	32	117	73	77X67	61/51X50/42	8	•	70
304410	GKL-S-75 NP/K	75	32	117	73	77X67	61/51X50/42	8	•	90
301787	GKL-S-100 PTE/K 80	100	32	148	95	77X67	61/51X50/42	8	•	100
304033	GKL-S-100 NP/K	100	32	148	95	77X67	61/51X50/42	8	•	100
301688	GKL-S-125 PTE/K 80	125	32	168	110	77X67	61/51X50/42	8	•	100
304035	GKL-S-125 NP/K	125	32	168	110	77X67	61/51X50/42	8	•	100

TOTAL LOCK - TOP PLATE



Art.nr	Code	<u></u>	Ð			0 0				å
301791	GKL-J-S-75 PTE/K 80	75	32	117	94	77X67	61/51X50/42	8	•	70
304412	GKL-J-S-75 NP/K	75	32	117	94	77X67	61/51X50/42	8	•	90
301799	GKL-J-S-100 PTE/K 80	100	32	148	95	77X67	61/51X50/42	8	•	100
304039	GKL-J-S-100 NP/K	100	32	148	95	77X67	61/51X50/42	8	•	100
301697	GKL-J-S-125 PTE/K 80	125	32	168	110	77X67	61/51X50/42	8	•	100
304041	GKL-J-S-125 NP/K	125	32	168	110	77X67	61/51X50/42	8	•	100

DIRECTIONAL LOCK - TOP PLATE



Art.nr	Code	<u></u>	Ŧ			0 0		000		å
301803	GKL-R-S-75 PTE/K 80	75	32	117	73	77X67	61/51X50/42	8	•	80
304414	GKL-R-S-75 NP/K	75	32	117	94	77X67	61/51X50/42	8	•	90
301811	GKL-R-S-100 PTE/K 80	100	32	148	95	77X67	61/51X50/42	8	•	100
304045	GKL-R-S-100 NP/K	100	32	148	95	77X67	61/51X50/42	8	•	100
301715	GKL-R-S-125 PTE/K 80	125	32	168	110	77X67	61/51X50/42	8	•	100
304047	GKL-R-S-125 NP/K	125	32	168	110	77X67	61/51X50/42	8	•	100

All top plate versions available in conductive version

Tango - YOUR **FIRST CHOICE**





FIXED - BOLT FIXATION

Art.nr	Code	0	 		<u>▼</u>		å
301033	GPR-S-100 PTE/K 80	100	32	141	10x16	•	100
304049	GPR-S-100 NP/K	100	32	141	10x16	•	100
301037	GPR-S-125 PTE/K 80	125	32	161	10x16	•	100
304051	GPR-S-125 NP/K	125	32	161	10x16	•	100





Art.nr	Code	0	Ŧ		9 9		000		å
301041	GPL-S-100 PTE/K 80	100	32	141	77X67	61/51X50/42	8	•	100
304053	GPL-S-100 NP/K	100	32	141	77X67	61/51X50/42	8	•	100
301045	GPL-S-125 PTE/K 80	125	32	161	77X67	61/51X50/42	8	•	100
304055	GPL-S-125 NP/K	125	32	161	77X67	61/51X50/42	8	•	100

BUMPER WHEEL



Art.nr	Code	<u></u>	
303956	TSGK-90 PTE	90	10
303957	TSGK-90 PTE-12	90	12

Polypropylene centre + thermoplastic tread, 70 Sh A Please note that the bumper wheel elevates the overall height by 5 mm $\,$

Vivax - EasyFit



Vivax - EasyFit is a high-strength hospital castor with a plain bearing for swiveling. Made from polyamide, it ensures durability and corrosion resistance against all known detergents and chemicals. Its solid-colour design minimises visible scratches, maintaining a hygienic appearance.



VIVAX -SWIVEL

Code	<u></u>	7			Ĭ.		Å
KML-31C-GM10X20	75	25	105	72	M10x20	•	70

- * Available also with M8x15 mm threaded stem
- * Available also with plain bearing in wheel centre
- * Available also in conductive version
- * Available in stainless steel version
- * Different fittings available



VIVAX - SWIVEL WITH WHEEL BRAKE

Code	<u></u>	Ŧ			Ĭ.		Å
KMF-31C-GM10X20	75	25	105	79	M10x20	•	70

- * Available also with M8x15 mm threaded stem
- * Available also with plain bearing in wheel centre
- * Available also in conductive version
- * Available in stainless steel version
- * Different fittings available

STEM FOR SOCKETS

Diameter 11 mm Length 20 mm

PLATE 60X60

Thickness 3 mm, zinc galvanised bolt hole spacing 46/38x46/38 for screw M6





Twist - YOUR FIRST CHOICE



Twist – is an easy-to-maneuver, sturdy, and high-quality twin-wheel castor. Its standout feature is the intuitive brake pedal, clearly indicating the status of the locking system for added convenience. Crafted from corrosion-resistant materials and designed for easy cleaning, the Twist is as durable as it is practical. With a glass fibre-reinforced polyamide centre and a polyurethane tyre equipped with ball bearings, the Twist delivers smooth operation and reliable performance in any setting. Precision ball bearings in both swivel head and wheel centre. Glass fibre-reinforced polyamide centre + polyurethane tread, 95 Sh A

SWIVEL - BOLT HOLE



Art.nr	Code	<u></u>	 	A			J		å
305294	TW-S-75 GP/K H	75	2X15	60	80	61	10.2	•	95
305132	TW-S-100 GP/K LOW H (*	100	2X20	81	106	89	10.2	•	125
305130	TW-S-100 GP/K H (*	100	2X20	81	118	89	10.2	•	125
305014	TW-S-125 GP/K LOW H (*	125	2X20	81	130	102	10.2	•	125
305010	TW-S-125 GP/K H (*	125	2X20	81	143	102	10.2	•	125

Available also in stainless steel and conductive version
*) Available also with 12.2 and 12.8 mm bolt hole

TOTAL LOCK - BOLT HOLE



Art.nr	Code	0	 	A			Ţ	B	å
305295	TW-J-S-75 GP/K H (**	75	2X15	60	80	85	10.2	•	95
305133	TW-J-S-100 GP/K LOW H (*	100	2X20	81	106	113	10.2	•	125
305131	TW-J-S-100 GP/K H (*	100	2X20	81	118	113	10.2	•	125
305015	TW-J-S-125 GP/K LOW H (*	125	2X20	81	130	133	10.2	•	125
305011	TW-J-S-125 GP/K H (*	125	2X20	81	143	133	10.2	•	125

Available also in stainless steel and conductive version
*) Available also with 12.2 and 12.8 mm bolt hole

DIRECTIONAL LOCK - BOLT HOLE



Art.nr	Code	<u></u>	 	A			Ī		Ĉ
305378	TW-R-S-125 GP/K H	125	2X20	81	130	133	10.2	•	125

Available also with 12.2 and 12.8 mm bolt hole Available also in stainless steel and conductive version

^{**) 75} mm with wheel brake



SWIVEL - TOP PLATE



Art.nr	Code	[O	Ŧ	A			0 0	0		B	Å
305301	TWL-S-75 GP/K H (*	75	2X15	60	89	61	77X67	61/51X50/42	8	•	80
305271	TWL-S-100 GP/K H	100	2X20	81	127	89	77X67	61/51X50/42	8	•	100
305281	TWL-S-125 GP/K H	125	2X20	81	152	102	77X67	61/51X50/42	8	•	100

^{*)} Available also in conductive version

TOTAL LOCK - TOP PLATE



Art.nr	Code	<u></u>	$\overline{\Box}$				0 0				å
305302	TWL-J-S-75 GP/K H (*	75	2X15	60	89	85	77X67	61/51X50/42	8	•	80
305272	TWL-J-S-100 GP/K H	100	2X20	81	127	113	77X67	61/51X50/42	8	•	100
305282	TWL-J-S-125 GP/K H	125	2X20	81	152	133	77X67	61/51X50/42	8	•	100

Available also in conductive version

BUMPER WHEEL



Art.nr	Code	0	Ĭ.
304313	TSGK-90 PTE H	90	10
304314	TSGK-90 PTE-12 H	90	12

- * Polypropylene centre + thermoplastic tread, 70 Sh A
 * Suitable for 100 and 125 mm castors in high version
 * Please note that the the bumper wheel elevates the overall height by 5 mm

^{*) 75} mm with wheel brake

e-SMART - YOUR FIRST CHOICE



The **e-SMART** – is an equipment castor featuring electric central locking for enhanced convenience and safety in various applications. Its superior ergonomics and safety features are designed to improve and facilitate work processes. With a glass fibre-reinforced polyamide centre and a soft polyurethane tyre (80 Sh A) equipped with ball bearings, the e-SMART ensures durability, smooth operation, and reliable performance.





SWIVEL CASTOR WITH ELECTRIC CENTRAL LOCKING ELECTRIC CENTRAL LOCKING LOCKS WHEEL AND SWIVEL

Mounting into a rectangular mounting tube with external dimensions of 50x50 mm

Art.nr	Code	<u></u>	Ŧ	J		TT	H	Å
302962	FK50X50-EJ-S-125 GPF/K	125	32	172	105	46X46	•	150

^{*} Available also in conductive version upon MOQ

SWIVEL CASTOR WITH ELECTRIC DIRECTIONAL LOCKING ELECTRIC DIRECTIONAL LOCK LOCKS THE CASTOR IN THE DIRECTION OF TRAVEL

Mounting into a rectangular mounting tube with external dimensions of 50x50 mm

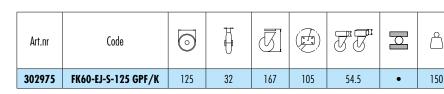


Art.nr	Code	0	Ŧ	<u>a</u>		TT		å
302974	FK50X50-ER-S-125 GPF/K	125	32	172	105	46X46	•	150
302977	FK50X50-ER90-S-125 GPF/K	125	32	172	105	46X46	•	150

^{*} Two models, depending on how the mounting tube is in relation to the direction of travel.

SWIVEL CASTOR WITH ELECTRIC CENTRAL LOCKING ELECTRIC CENTRAL LOCKING LOCKS WHEEL AND SWIVEL

Mounting into a round mounting tube with external diameter of 60 mm



^{*} Available also in conductive version upon MOQ

SWIVEL CASTOR WITH ELECTRIC DIRECTIONAL LOCKING ELECTRIC DIRECTIONAL LOCK LOCKS THE CASTOR IN THE DIRECTION OF TRAVEL

Mounting into a round mounting tube with external diameter of 60 mm



Art.nr	Code	<u></u>	7			TT.	B	Ô
302976	FK60-ER-S-125 GPF/K	125	32	167	105	54.5	•	150
302978	FK60-ER90-S-125 GPF/K	125	32	167	105	54.5	•	150

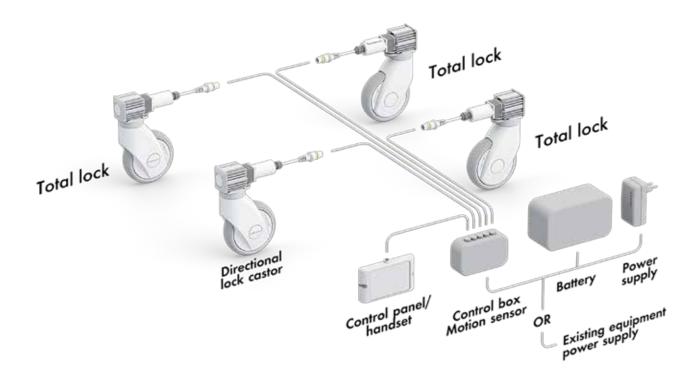
^{*} Two models, depending on how the mounting tube is in relation to the direction of travel.

^{*} Available also in conductive version upon MOQ

^{*} Available also in conductive version upon MOQ



Castors must be connected to a control system which controls their functions. Contact us for more detailed information.





Vivax HBC - Central locking



Vivax HBC – The cavities which are important for the function of the locking mechanism are tightly sealed. Foreign objects and dirt cannot penetrate. The remaining area is easily accessible for cleaning and spray disinfection, a plus for hygiene and functional safety. Two large-sized ball bearings give the VIVAX® HBC high resistance to load-bearing and, above all, impact loads, including a test with 10 mm high obstacles with full 130 kg load without failing. A big plus for your safety. The VIVAX® HBC features a polyamide centre and polyurethane tread, 95 Sh A, ensuring durability and reliability in demanding conditions.

SWIVEL CASTOR WITH CENTRAL TOTAL LOCK



Code	0	7					å
KH2Q-54C-Z985-02	125	32	164	109	32x50	•	130
KH2Q-64C-Z985-02	150	32	189	121	32x50	•	130
KH2Q-54C-Z4351-02 (*	125	32	164	109	27.8x100	•	130
KH2Q-64C-Z4351-02 (*	150	32	189	121	27.8x100	•	130

Available also in conductive and stainless steel version

SWIVEL CASTOR WITH CENTRAL TOTAL LOCK AND DIRECTIONAL LOCK



Code	0	7			III		å
KH2R-54C-Z985-02	125	32	164	109	32x50	•	130
KH2R-64C-Z985-02	150	32	189	121	32x50	•	130
KH2R-54C-Z4351-02 (*	125	32	164	109	27.8x100	•	130
KH2R-64C-Z4351-02 (*	150	32	189	121	27.8x100	•	130

Available also in conductive and stainless steel version



Available also with dark grey covers

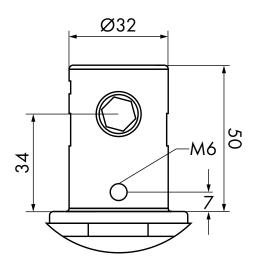
All rights reserved

^{*)} Long stem coming soon

^{*)} Long stem coming soon



Stem Ø 32x50 mm, standard hole M6x7 mm, switching shaft distance 34 mm, measured from the tube seat.







Vivax without central locking available as well

Primacy - Central locking



Primacy – The single-wheel swivel castor features a die-cast aluminium load-bearing housing with a polished plastic cover, precision ball bearings in the forkhead, and a central locking system. It has an integrated selection mechanism with a total locking brake or a directional lock. The wheel is equipped with a TPU tyre, Shore A 95, and ball bearings. Primacy offers durability, non-marking wheels, and enhanced swivel and rolling motion.

SWIVEL CASTOR WITH CENTRAL TOTAL LOCK



Code	<u></u>	Ŧ			₽		å
398q 29K125v K985NP	125	32	158	103	32x50	•	150
398q 29K150v K985NP	150	32	188	117	32x50	•	150
398q 37K200v K985NP	200	32	229	156	32x50	•	150

^{*} Available also in conductive version with thermoplastic rubber tread

SWIVEL CASTOR WITH CENTRAL TOTAL LOCK AND DIRECTIONAL LOCK



Code	0	7			₽		å
398r 29K125v K985NP	125	32	158	103	32x50	•	150
398r 29K150v K985NP	150	32	188	117	32x50	•	150
398r 37K200v K985NP	200	32	229	156	32x50	•	150

^{*} Available also in conductive version with thermoplastic rubber tread

SWIVEL CASTOR WITH CENTRAL TOTAL LOCK



Code	0	₽			₫.		å
398q 29K125v K2351ZA	125	32	158	103	27.8x100	•	150
398q 29K150v K2351ZA	150	32	188	117	27.8x100	•	150
398q 37K200v K2351ZA	200	32	229	156	27.8x100	•	150

^{*} Available also in conductive version with thermoplastic rubber tread



Available also in 100 mm





SWIVEL CASTOR WITH CENTRAL TOTAL LOCK AND DIRECTIONAL LOCK

Code	<u></u>	Ŧ			₽		å
398r 29K125v K2351ZA	125	32	158	103	27.8x100	•	150
398r 29K150v K2351ZA	150	32	188	117	27.8x100	•	150
398r 37K200v K2351ZA	200	32	229	156	27.8x100	•	150

 $^{^{\}star}$ Available also in conductive version with thermoplastic rubber tread



Available also as a swivel with solid metal stem



Nimbus - Central locking



Nimbus – The central locking swivel castor features a die-cast aluminium load-bearing housing with a polished plastic cover and precision ball bearings in the forkhead. Its award-winning, patented design offers durability and hygiene.







SWIVEL CASTOR WITH CENTRAL TOTAL LOCK

Code	<u></u>	7			₽		å
399q 38K150v K985	150	32	188	117	32x50	•	120

^{*} Available also with longer stem 27,8 x 78,5 mm



SWIVEL CASTOR WITH CENTRAL TOTAL LOCK AND DIRECTIONAL LOCK

Code	0	7			₽		Å
399r 38K150v K985	150	32	188	117	32x50	•	120

^{*} Available also with longer stem 27,8 x 78,5 mm



Available also in other colours



Available also as a swivel castor with top plate, without central locking

TWINTECH - Central locking



TWINTECH – Pressure die cast aluminium body for lightweight and high load capacity. Wheel centre nylon, polyurethane tread 90 Sh A, precision ball bearing. Available with different fitting stems. Low rolling friction and force to initiate motion.



SWIVEL CASTOR WITH CENTRAL TOTAL LOCK

Code	0	Ħ	A			Ţ,		Å
305006900M	125	2X18	75	139	105	32x52	•	135
306006003M	150	2X18	79	164	131	32x52	•	150

- * Available also with a longer stem 28x98 mm
- * Available also in conductive version
- * Available also as a swivel version with a solid metal stem



SWIVEL CASTOR WITH CENTRAL TOTAL LOCK AND DIRECTIONAL LOCK

Code	0	Ħ	A	J		Z Z		Å
305007901M	125	2X18	75	139	105	32x52	•	135
306007007M	150	2X18	79	164	131	32x52	•	150

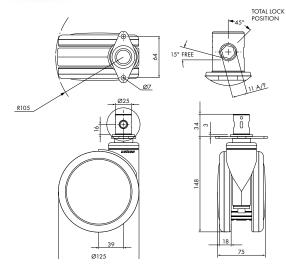
- * Available also with a longer stem 28x98 mm
- * Available also in conductive version

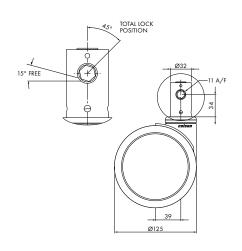


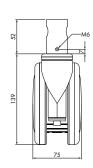


Code	0	H	A			Ţ.		å
305002505	125	2X18	75	148	105	25x30	•	135

- * Available also with a solid metal stem
- * Available also in conductive version







TT series - Central locking



TT series - High strength PA6 with glass fibre-reinforced body, precision ball bearing at swivel head and wheel centre. Central locking system provides safety and multiple locking functions. Wheel with polyurethane tread (85 Sh A).



SWIVEL CASTOR WITH CENTRAL TOTAL LOCK

Code	<u></u>	Ŧ	A			I		å
TT322 R6Ea/19U-G	75	2x12	73	93	78	32x50	•	90
TT422 R6Ea/19U-G	100	2x16	80	120	100	32x50	•	100

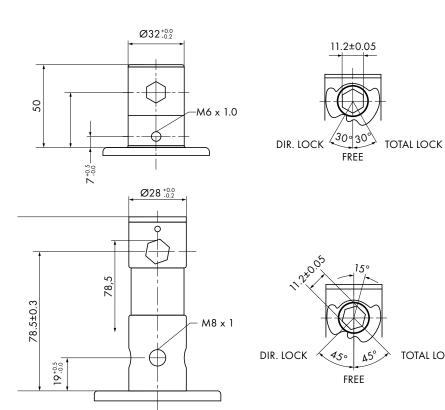
- * Available also in conductive version
- * Available also with a longer stem 28x98.5 mm



SWIVEL CASTOR WITH CENTRAL TOTAL LOCK AND DIRECTIONAL LOCK

Code	<u></u>	Ŧ	A					å
TT320 R6EaJ/19U-G	75	2x12	73	93	78	32x50	•	90
TT420 R6EaJ/19U-G	100	2x16	80	120	100	32x50	•	100

- * Available also in conductive version
- * Available also with a longer stem 28x98.5 mm



TOTAL LOCK

All rights reserved

CT series - Central locking



CT series – Pressed steel body with double bearing swivel head (precision ball bearing and thrust ball bearing), precision ball bearing at wheel centre. Aesthetic ABS shield, zinc plating finish. Central locking system provides safety and multiple locking functions. Wheel with polyurethane tread (95 Sh A).



SWIVEL CASTOR WITH CENTRAL TOTAL LOCK

Code	0	Ŧ	A			Ţ.		å
CT572 R66a W517U	125	2x15	78	132	109	32x50	•	150
CT672 R66a W617U	150	2x18	86	155	127	32x50	•	200

^{*} Available also in conductive version

^{*} Available also with a longer stem 28x98.5 mm



SWIVEL CASTOR WITH CENTRAL TOTAL LOCK AND DIRECTIONAL LOCK

Code	<u></u>	H	A			J.		
CT570 R66a W517U	125	2x15	78	132	109	32x50	•	150
CT670 R99a W617U	150	2x18	86	155	127	32x50	•	200

^{*} Available also in conductive version

^{*} Available also with a longer stem 28x98.5 mm



Available also as a swivel castor with a solid metal stem in sizes 125 mm and 150 mm

403 Plunger lock castor series



403 – Twin-wheel castor especially suitable for operating tables. Precision ball bearings in the swivel head and wheel centre ensure easy manoeuvrability and smooth positioning. The assembly features a polyamide centre and polyurethane tread, 95 Sh A, providing durability and reliability. The assembly is based on a hydraulic system (can be ordered separately). Please see below for more information.



Code	<u></u>	J			₽		å
403a 29K100y K00-2	100	2x30	144.5	95	32	•	250





HAWE Hydraulik has, in cooperation with Colson developed a hydraulic locking system for this castor.



High mobility and secure footing

HAWE developed a new variant of a reliable hydraulic system that can be integrated into twin-wheel castors made by Colson. The system is an enhancement of the proven LF16 floor lock cylinder. Mobile medical devices featuring the integrated LF16 floor lock cylinder can be upgraded by simply replacing the cylinder in the existing hydraulic system.

Two options for versatile use

1. If the mobile device is not equipped with a hydraulic system, it is recommended to install a complete hydraulic set. This set consists of a hydraulic power

unit, a valve manifold, four cylinders and the associated hydraulic hoses. The valve manifold is available in two versions: the simple variant for level floors and the expanded version for uneven floors.

2. Devices equipped with a hydraulic system for other movements can be easily expanded with a valve manifold, four cylinders and the hydraulic hoses.

Comparable systems operating with integrated cylinders, in addition to the castors, have been successfully applied in operating tables for many years. These reliable products are significantly more stable than conventional systems equipped with blocked castors, especially with heavier patients.

Advantages of the new product featuring the cylinder integrated in the twin-wheel castor

- Small installation space
- Higher stability under load
- Systems with central locking castors can be easily retrofitted because the cylinder connection dimensions are the same as those of the short standard fixing pin (Ø 32 mm).

^{*} Castor with electrically conductive polyurethane wheels

Wheelchair products



Wheelchair products – Colson wheelchair products are well-regarded in the mobility aid market, known for their durability, precision, and high-quality materials. Colson manufactures a variety of wheelchair components, including casters specifically designed for both manual and powered wheelchairs.

A

ultraLIGHT 315 Low Profile Wheel

Black polypropylene wheel with two precision-sealed ball bearings. Black micro cellular polyurethane "puncture proof" tyre. Fixing M12 x 1.0 mm Pitch x 12 long thread - 19 mm A/F Axle.

Code	0	J		å
213003002B	315	42	•	55

Including axle, overall width 63 mm Axle fitting torque 35-40 Nm Standard ISO 22881 Wheel in black colour

ultraLight Wide Profile Castor

Black thermoplastic fork with precision ball bearing Black nylon wheel centre with two needle roller bearings Black micro cellular polyurethane tyre, 75-85 IRHD Fixing M14 x 2 mm Pitch x 22 long & Scotchgrip 2353



Code	0	H	J		Ĭ.		å
217004007B	190	45	235	140	M14x22	•	60

Castor width 91 mm Castor in black colour Tread hardness 70-85 IRHD Standard ISO 7176-8-2014

extraLIGHT Narrow Profile Castor

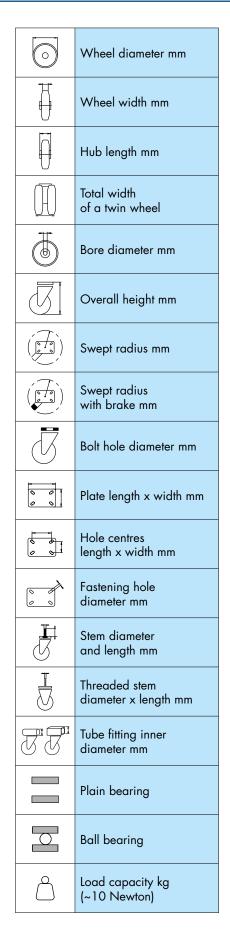
Black thermoplastic fork with precision ball bearing Black nylon wheel centre with two needle roller bearings Black micro cellular polyurethane tyre, 75-85 IRHD Fixing M14 x 2 mm Pitch x 22 long: 24 mm A/F Pin

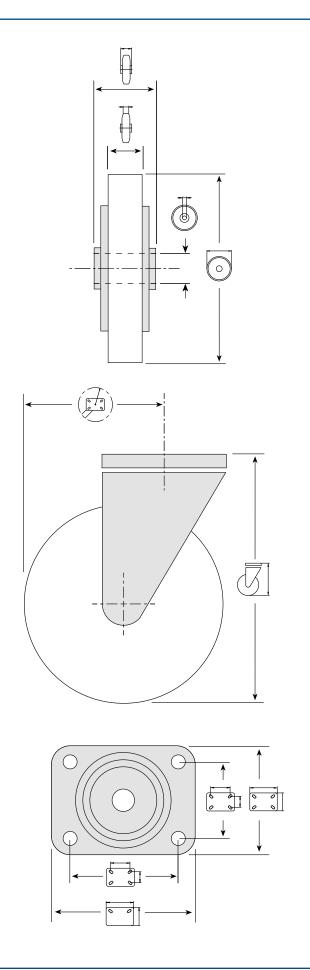


Code		H					å
217005001B	190	29	235	140	M14x22	•	40

Castor width 78 mm Castor in black colour Tread hardness 70-85 IRHD Standard ISO 22881

Explanation of symbols used





Accessories and Alternative products



Accessories











Alternative products Please contact us for more details















USA Colson Group HQ

1815 S. Meyers Road Suite 750 Oakbrook Terrace, IL 60181 United States

Tel: +1.800.253.0868 www.colsongroup.com

POLAND Colson Europe B.V. Sp. z o.o.

Oddział w Polsce Ul. Fabianowska 101 62-052 Komorniki

Tel +48 61 8 667 012 biuro@colson.pl www.colson.pl

GERMANY Colson Rollen GmbH

Industriestraße 8 42499 Hückeswagen

Tel +49 2192 9368-0 Fax +49 2192 9368-477 info@colson-rollen.com www.colson-rollen.com

FINLAND Oy Mannerin Konepaja Ab

Ankkurikatu 1 10900 HANKO

Tel. +358 19 222 001 manner@manner.fi www.manner.fi

UK Colson UK Ltd

Bagnall Street, Hill Top West Bromwich. B70 OTS

Tel +44 (0) 121 556 7221 Fax +44 (0) 121 502 2658 sales@colson-castors.co.uk www.colson-castors.co.uk

BENELUX Colson Europe B.V.

Generatorstraat 11 3903 LH Veenendaal

Tel. +31 (0)318-536611 Fax +31 (0)318-526876 info@colson-europe.com www.colson-europe.nl

FRANCE Colson SAS

20 Rue de l'Érable 78410 Bouafle

Tel. +33 1 30 95 5545 contact@colsonse.eu www.colson-roulettes.com

ITALY Colson Italia srl

Via Ancona 15bis 60035 Jesi (AN)

Tel. +39 338 3641389 Fax +39 0731 226631 info@colson.it www.colson.it



