









Swivel castor:

441a 08R125c ZPI

RHOMBUS 



## Technical data

Diameter		125 mm
Tread width		25 mm
Height		156 mm
Offset		37 mm
Top plate dimensions		115x85 mm
Top plate hole diameter		9 mm
Dist. between holes		80x55/60 mm
Load capacity		100 kg



## Wheel

solid rubber tyre black (Shore A 80)

sheet steel metal rim zinc passivated

roller bearing