







Swivel castor with total brake mounted behind:

441h 08R080c ZLD-5

On request



## Technical data

Diameter		80 mm
Tread width		22 mm
Height		110 mm
Offset		35 mm
Bolt hole diameter		12,5 mm
Load capacity		70 kg

## Technical description

Stable sheet steel design and proven technology

Easy running double ball bearing for good manoeuvrability

Sealing ring in swivel head

## Wheel

solid rubber tyre black (Shore A 80)

sheet steel metal rim zinc passivated

roller bearing